# Wow! Gorgeous! Stunning!

### But where would I hang it?

## I would enjoy making

### a custom panel just for you

### that we design together

### Custom 12 x 60 inch poppy transom hangs from two ceiling hooks, with built in backlighting





Hangers and chain removed; mounted in a standard 16 x 20 inch LED lightbox frame



Hangers and chain removed; mounted in a standard 16 x 20 inch LED lightbox frame



Hangers and chain removed; mounted in a standard 16 x 20 inch LED lightbox; frame covered with copper foil


#### Professionally installed by a carpenter



#### Screwed directly into the wooden window frame







## Hanging from a hook on the wall


## Screws through a short chain directly into the wooden window frame





Leaning on a window ledge (reasonably low-risk unless you have cats!)

# Hanging from brackets screwed into ceiling (glass is 35 x 12 inch)






Hanging from short chains screwed into the interior window frame to create privacy in this street-level window

(each piece is 21 x 33 inch)


Hanging from short chains screwed into the side window frame to create privacy in this bathroom (glass is 33 x 21 inch)







Custom-built, two-sided, wooden light box (each piece is 20 x 15 inch)



Mounted on the wall like paintings, using small finishing nails



Permanently cemented onto an existing door window using epoxy around the frame